

# **Oriental motor**

# PRODUCT GUIDE

Select motor by Application
aSTEP
Stepper Motors
Motorized Actuators
Network Compatible Products
Speed Control Motors
Standard AC Motors
Cooling Fans





# MEMBERSHIP BENEFITS ON OUR WEBSITE

Join us as a member to enjoy exclusive privileges!



\*Applicable for selected items only







# **DOWNLOAD FREE!**



CATALOG, MANUAL, SOFTWARE, CAD FILE







https://www.orientalmotor.com.sg/quotation/

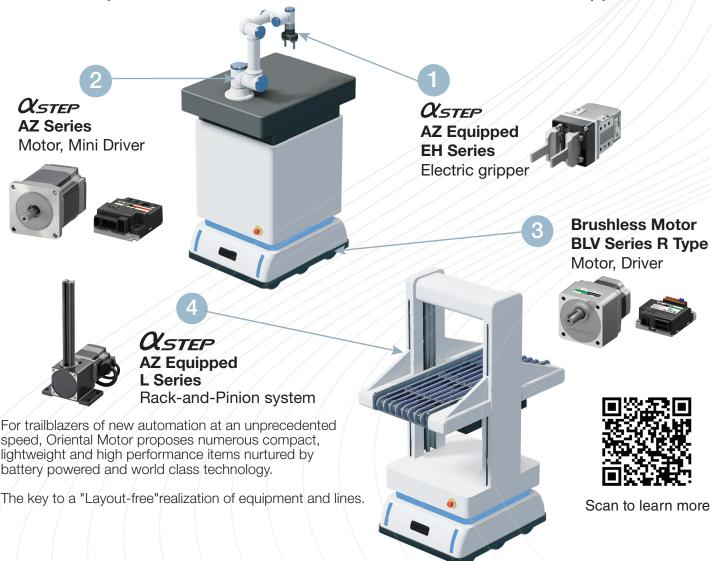
### **WEBSITE**

SINGAPORE: www.orientalmotor.com.sg MALAYSIA: www.orientalmotor.com.my

INDIA: www.orientalmotor.co.in THAILAND: www.orientalmotor.co.th VIETNAM: www.orientalmotor-vie.com.vn

#### **Modular Automation**

A concept that unleashes the future of automation via limitless opportunities



#### Our Environmental Efforts: Carbon Neutral

Oriental Motor has proactively supported activities that considers global environmental conservation. Activities such as energy savings, conserving natural resources, waste reduction and carbon dioxide are implemented throught various stages of the product life cycle. By providing beneficial products with high efficiency, compact size, high power and long life, Oriental Motor hopes to realize carbon neutrality as there is an urgent need to respond to the global environmental issues.

Oriental Motor Brushless Motors supports the switch to carbon neutrality. For example, our BMU Series offers energy-saving performance (IE4-equivalent), small and higher-powered compared against typical motors.



Look out for products with this icon, this represents that it's carbon neutral friendly.

# **Overview of this Product Guide**



### 1 HEADER INFORMATION, INDEX

Product category and series names are indicated at the sides of the pages. It is convenient to check the category and series on the current page in one glance.

#### **Product Categories and Colors**

- Select Motor By Application
- **OSTEP** Hybrid Stepper Servo/Stepper Motors
- Motorized Actuators
- Network Compatible Products
- AC Speed Control Motors / Brushless Motors
- Standard AC Motors
- Cooling Fans Motors



## (2) QR CODE

When scanning the QR code it will direct you to the indicated page below:

- ✓ Website
- ✓ Videos
- ✓ Price/Lead Time
- **✓** Technical Guide

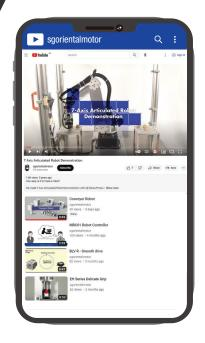


## (3) WEB SHOP / E-COMMERCE

Select between our webshop for an immediate online quotation or purchase online through our e-commerce partner, Misumi.



\*Terms and Condition Applies. Applicable to selected products only.



## (4) GET CONNECTED WITH US!



Follow us on Facebook



Subscribe to our YouTube Channel



Follow us on LinkedIn



Oriental Motor Asia Pacific Headquarters - Singapore Office

Oriental Motor started with handmade motors in 1885 in Japan to carry on working on all kinds of "Motion" in the world from AC motors,

Speed Control, Position Control, Mechanical Motion to Thermal Management requirements.

Our sales office and network are located internationally with offices through North America, Europe and Asia to provide the optimal motion systems as part of our total service to meet the widest market demands.

Oriental Motor stands by our basic stance of "not just being able to deliver a hundred units to one company but deliver one unit to a hundred customers" through standardizing products.

This approach has taught us the different kinds of motion required in every era from high-efficiency motors to meet the demands for more energy saving, lower heat generation to more precise motions required in today's environment.

We communicate with our customers from the stage they start studying their equipment through delivery and after-sales service. That is the character of total service and support offered by Oriental Motor.

06

### **SELECT MOTOR BY APPLICATION**

Select by: Continuous Operation/ Simple Positioning/ High Precision Positioning/ Network Communication

16 ASTEP HYBRID STEPPER SERVO

STEPPER MOTORS
PKP Series/ CVD Series/ CVD-S Series

26 LINEAR & I

**LINEAR & ROTARY ACTUATORS** 

EZS Series/ EAC Series/ DR Series/ DRS2 Series/ L AZ Series/ DGII Series/ EH Series

39

**Network Compatible Products** 

**MRC01 Robot Controller** 

41

**BRUSHLESS DC MOTORS** 

BMU Series/ BLE2 Series/ BLH Series/ BLV Series R Type/ BLV Series

51

STANDARD AC MOTORS

World K Series/ FPW Series

**5**5

**COOLING FANS** 

MU Series/ MD Series/ EMU Series

### Select by movement method and purpose

# Select by Operation:

# **Continuous Operation**

We introduce the best products for applications that operate continuously at a constant speed, and for applications that switch to an arbitrary set speed, such as automatic equipment.



# Flowchart for "Select by Operation: Continuous Operation"

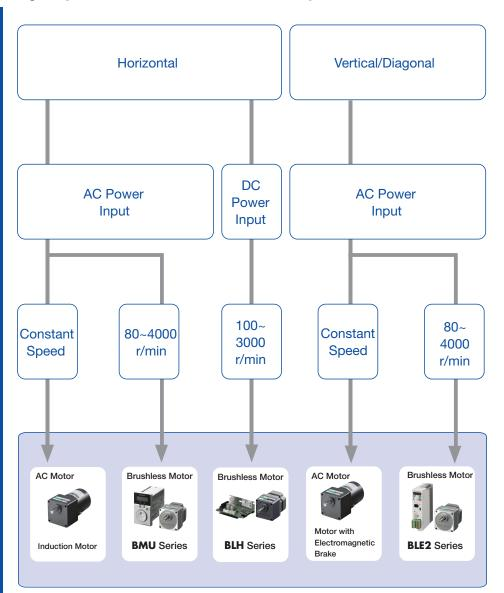
**STEP 1** Select Direction of Movement

STEP 2 Select Power Input

**STEP 3** Select Set Speed (Range)

**GOAL** Product Series

Determined

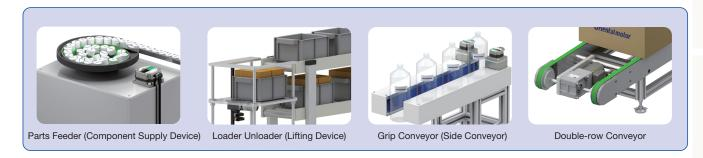


## Series Feature Comparison Table for "Select by Operation: Continuous Operation"

F	Product Category	AC Motor	Brushless Motors	Brushless Motors	Brushless Motors
Product Series			BLH Series	BMU Series	BLE2 Series
	Operation	Fixed speed	Speed Control	Speed Control	Speed Control
	Horizontal	Induction Motor	•	•	•
Direction of Movement	Vertical /Diagonal	Motor With Electromagnetic Brake	-	-	Motor With Electromagnetic Brake
F	Rotation Speed (Range)	1500r/min (50Hz) 1800r/min (60Hz)	80~3000r/min (For Analog Setting Type 100~3000r/min)	80~4000r/min	80~4000r/min
S	Speed Setting Method	-	Internal Speed Setter External Speed Setter/ External DC Voltage PWMSignal Support Software MEXEO2 RS-485 Communication	Setting by Dial (Up to 4-step Speed Change)	Control Panel/ External Speed Setter/ External DC Voltage Support Software MEXEO2 (Up to 16-step Speed Change)
C	Output Range	1~200W	15~100W	30~400W	30~400W
N	Maximum Torque [N · m]	60	68	518	518
N	Maximum Rotation Speed [r/min]	1800	3000	4000	4000
Power Input [V]		Single-phase 100/110/115 Single-phase 200/220/230 Three-phase 200/220/230/240 Three-phase 380/400/415	DC24	Single-phase 100-120 Single-phase 200-240 Three-phase 200-240	Single-phase 100-120 Single-phase 200-240 Three-phase 200-240

# Application Examples for "Select by Operation: Continuous Operation"

Using specific solutions to challenges encountered in equipment produced in-house as examples, we introduce clear and easy-to-understand ways to select and use our products, using illustrations and videos.




### Select by movement method and purpose

# Select by Operation:

# Simple Positioning

We introduce products that are ideal for applications where you need to stop conveyed items at the target position, or decelerate in front of the target position to stop conveyed items there.

\*To detect conveyed items, it is necessary to install a sensor at the stop position and control it using a higher-level device.



# Flowchart for "Select by Operation: Simple Positioning"

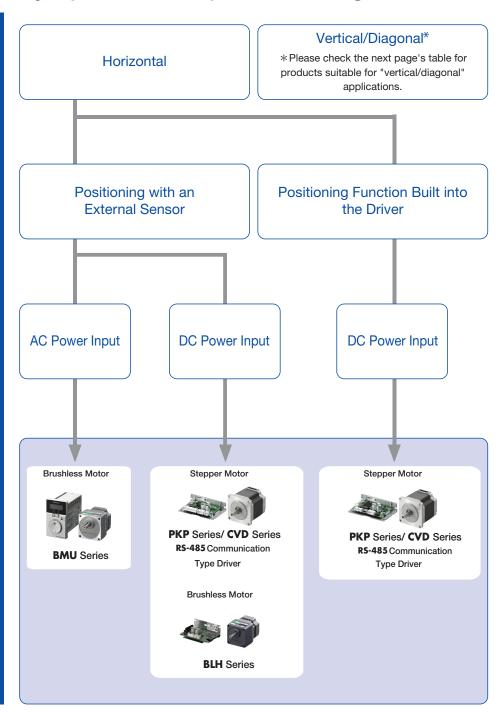
STEP 1 Select Direction of Movement

STEP 2 Select Positioning

Method

STEP 3 Select
Power Input

**GOAL** Product Series Determined



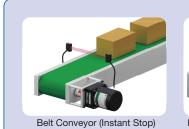
# Series Feature Comparison Table for "Select by Operation: Simple Positioning"

Product Category		Stepper Motor	Brushless Motors	Brushless Motors	Brushless Motors
	Product Series	PKP Series/ CVD Series RS-485 Communication	BLH Series	BMU Series	BLE2 Series
Direction of Movement	Horizontal	•	•	•	•
	Vertical /Diagonal	-	-	-	•
Р	Positioning Method	Positioning with an External Sensor/ Built into the Driver	Positioning with an External Sensor	Positioning with an External Sensor	Positioning with an External Sensor
Load Holding Method		Holding Torque in Excitation	Electromagnetic Brake/ Load Hold Function * 1	Load Hold Function	Electromagnetic Brake/ Load Hold Function
Output Range		_	15~100W	30~400W	30~400W
Maximum Torque [N · m]		5 (Maximum Static Torque in Excitation)	68	518	518
Maximum Rotation Speed [r/min]		6000 (Reference Values)	3000	4000	4000
St	top Accuracy (Representative Value)	±0.05°	0.3 Rotations *2	0.3 Rotations *2	0.3 Rotations * 2
Power Supply Voltage [V]		DC24	DC24	Single-phase 100-120 Single-phase 200-240 Three-phase 200-240	Single-phase 100-120 Single-phase 200-240 Three-phase 200-240

<sup>\*1</sup> Only for digital type and RS-485 communication type. 
\*2 This is the amount of overrun when operated at 1500 r/min, equivalent to an AC motor.

# Application Examples for "Select by Operation: Simple Positioning"

Based on specific examples of equipment manufactured in-house and solutions for equipment problems, we will introduce how to select and utilize our products in an easy-to-understand manner using illustrations and videos.





Belt Conveyor (Multiple Stop Points)



Belt Conveyor (Diagonal Conveyance)



Loader Unloader (Lifting Device)

# Select by Operation and Application

# Select by Operation:

# **High Precision Positioning**

We guide you to the optimal products for applications requiring precise and detailed positioning.



# Flowchart for "Select by Operation: High Precision Positioning"

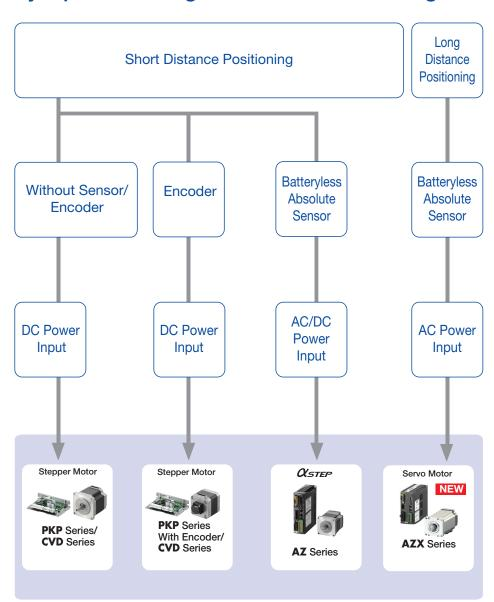
STEP 1 Select
Operating
Conditions

STEP 2 Select Sensor/ Encoder

STEP 3 Select Power Input

**GOAL** Product Series

Determined



# Series Feature Comparison Table for "Select by Operation: High Precision Positioning"

Product Category		Stepper Motor	<b>USTEP</b>	Servo Motor
Product Series		PKP Series/CVD	AZ Series	NEW  AZX Series
Operating Conditions	Short Distance Positioning	•	•	_
Conditions	Long Distance Positioning	-	-	•
Pre	esence of Sensor/Encoder (Type)	Present (Encoder) Absent	Present (Batteryless Absolute Sensor)	Present (Batteryless Absolute Sensor)
Co	introl Method	Pulse Train RS-485 Communication	FA Network Positioning Function Built-in Pulse Train	FA Network
Oı	utput Range	_	_	400W
Ma	ximum Torque [N · m]	9.5	52	25.7 (Rated Torque)
Maximum Rotation Speed [r/min]		6000 (Reference Values)	6000 (Reference Values)	5500
Sto	p Accuracy (Representative Value)	±0.05°	±0.05°	_
Power Supply Voltage [V]		DC24	Single-phase 100-120 Single-phase 200-240 Three-phase 200-240	Single-phase 200-240 Three-phase 200-240

The list price includes the motor, driver, and cable (1m).

# Application Examples for "Select by Operation: High Precision Positioning"

Based on specific examples of equipment manufactured in-house and solutions for equipment challenges, we introduce how to select and utilize our products, making it easily understandable with illustrations and videos.



### Select by Operation and Application

# Select by Operation:

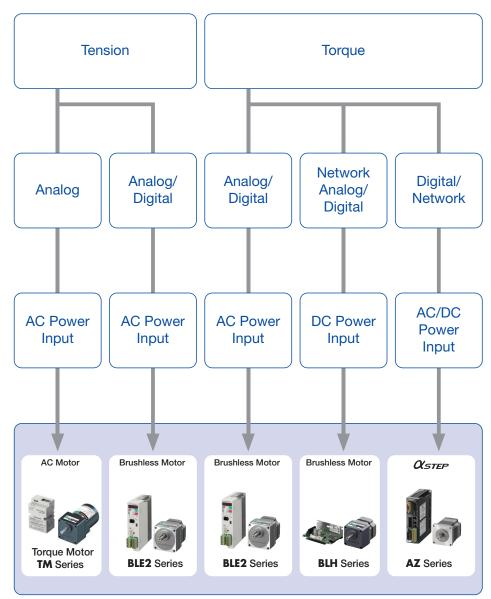
# **Limit Tension and Torque**

We guide you to the optimal products for applications such as maintaining a constant tension during winding, limiting force during tightening, and applying/holding a constant force.



# Flowchart for "Select by Operation: Limit Tension and Torque"

STEP 1 Select the Control **Application** STEP 2 Select Setting Method **STEP 3** Select Power Input **Product Series** GOAL Determined

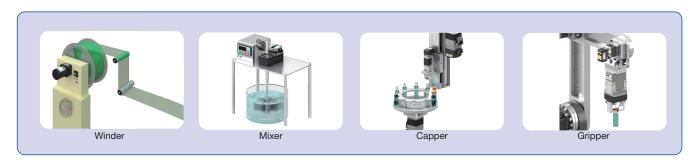


# Series Feature Comparison Table for "Select by Operation: Limit Tension and Torque"

	Product Category	AC Motor	Brushless Motor	Brushless Motor	<b>U</b> STEP
Product Series					
		TM Series	BLH Series	BLE2 Series	AZ Series
Control /	Tension	nsion		•	-
Control Application	Torque	-	•	•	•
S	etting Methods	Analog (Internal Torque Setter/External Torque Setter / External DC Voltage)	Analog/Digital FA Network	Analog/Digital	Digital FA Network
C	Output Range	3~40W	15~50W	30~400W	_
N	faximum Torque [N · m]	20	68	518	52 (Maximum Static Torque in Excitation)
N	laximum Rotation Speed [r/min]	900	3000	400	6000 (Reference Values)
Power Supply Voltage [V]		Single-phase 100, 110/115 Single-phase 200, 220/230	DC24	Single-phase 100-120 Single-phase 200-240 Three-phase 200-240	Single-phase 100-120 Single-phase 200-240 Three-phase 200-240 DC24/DC48

# Application Examples for "Select by Operation: Limit Tension and Torque"

Based on specific examples of equipment manufactured in-house and solutions for equipment challenges, we introduce how to choose and utilize our products, making it easily understandable with illustrations and videos.



Select by Operation and Application

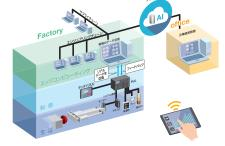
# Select by:

# **Network Communication**

We offer a range of motors/electric actuators that can be directly connected to various FA networks.

Classification for

# "Select by Network Communication"





We provide drivers and motors/electric actuators that can be directly controlled via the EtherCAT communication protocol. Applicable products:  $\alpha$  STEP **AZ** series / **AZ** series electric actuators.



We provide drivers and motors/electric actuators that can be directly controlled via the EtherNet/IP communication protocol. Applicable products:  $\alpha$  STEP **AZ** series / **AZ** series electric actuators.



We provide drivers and motors/electric actuators that can be directly controlled via the PROFINET communication protocol. Applicable products:  $\alpha$  STEP **AZ** series / **AZ** series electric actuators.



We provide drivers and motors/electric actuators that can be directly controlled via the MECHATROLINK communication protocol. Applicable products:  $\alpha$  STEP **AZ** series / **AZ** series electric actuators.



We provide drivers and motors/electric actuators that can be directly controlled via the SSCNET III/H communication protocol. Applicable products:  $\alpha$  STEP **AZ** series / **AZ** series electric actuators.



We offer a motor that can be directly controlled via the CC-LINK communication protocol. It supports the CC-Link Ver.1.1 field network system, realizing system wiring reduction and real-time monitoring, thereby contributing to a reduction in wiring labor and improved maintenance.



Brushless Motor BLE Series, compatible with CC-Link Ver.1.1.



We offer a motor that can be directly controlled via the CANopen communication protocol. It allows for low-speed operation starting from 1r/min, achieving a smooth drive. Both the motor and driver have been significantly miniaturized and made lighter.



Brushless Motor BLV Series R-Type.



We offer a range of drivers and motors/electric actuators that can be directly controlled via the Modbus (RTU) communication protocol.

# (Example) When selecting by "EtherCAT"

### STEP 1 Select the type of driver

AC : Single-phase 100-120V, Single-phase/Three-phase 200-240V Input DC : DC24/48V Input







The listed price includes the motor, driver, and cable (1m).

#### STEP 2 Select the motor/electric actuator to connect to the driver



- Modbus (RTU) is a registered trademark of Schneider Automation Inc.
- EtherCAT® is a patented technology licensed by Beckhoff Automation GmbH (Germany), and is a registered trademark.
- MECHATROLINK is a registered trademark of the MECHATROLINK Association.
- CC-Link is a registered trademark of the CC-Link Association.
- CANopen® is a registered trademark of CAN in Automation e.V.
- PROFINET is a registered trademark or trademark of PROFIBUS Nutzerorganisation e.V (PNO), and SSCNET III /H is a registered trademark or trademark of Mitsubishi Electric Corporation.
- EtherNet/IP® is a registered trademark of ODVA.

# oling Fans

# **DRIVER TYPES**

AC : Single-Phase 100-120 VAC, Single-Phase/Three-Phase 200-240 VAC Input

DC : 24/48 VDC Input

		Driver Type (Driver types name	e)
Interface	Single-Axis Driver	mini Driver	Multi-Axis Driver
Ether CAT.	EtherCAT Drive Profile Compatible *1	EtherCAT Drive Profile Compatible *1	EtherCAT Drive Profile Compatible *1
EtheriNet/IP	AC DC EtherNet/IP Compatible	DC EtherNet/IP Compatible	_
PROF!	AC DC PROFINET Compatible	DC PROFINET Compatible	_
MECHATROLINK	AC  MECHATROLINK- III Compatible	DC  RS-485 Communication Type *2	DC  MECHATROLINK- III Compatible
SSCNET III/H SERVO SYSTEM CONTROLLER NETWORK	AC SSCNET III Compatible	_	DC SSCNET III Compatible
CC-Link	AC DC  Built-In Controller Type *2	DC RS-485 Communication Type *2	_
Modbus(RTU)	AC DC  Built-In Controller Type	DC RS-485 Communication Type	_
Pulse	Pulse Input Type Pulse Input Type with RS-485 Communication	_	
I/O	AC DC Built-In Controller Type	_	_

<sup>\*1</sup> EtherCAT drive profile compatible drivers have passed the official EtherCAT conformance test.

<sup>\*2</sup> Control using CC-Link and MECHATROLINK is possible when used with an optional network converter (gateway).

# "HYBRID STEPPER SERVO $\alpha$ STEP" FOR AZ Series PRODUCT INTRODUCTION



 $\alpha$ STEP motors are used to achieve precise positioning via digital control. The motor operates by accurately synchronizing with the pulse signal output from the controller to the driver. Stepper motors, with their ability to produce high torque at low speed while minimizing vibration, are ideal for applications requiring quick positioning over a short distance.





Technical Guide

Watch Video

## **aSTEP Motors Features**



#### Easy to use

Unlike Servo motors which requires high maintenance in terms of tuning. Stepper motors nowadays perform on equal footing hassle-free.



#### Operation Setting/Data Setting


You can set and edit operation data and each parameter by a computer. Besides, it can conduct teaching and monitor the condition of each model. A communication cable is required for connecting an applicable product and a computer.




#### **Network Compatible**

Our AZ Series are compatible with major Factory Automation (FA) networks used all over the world. This includes EtherCAT, EtherNET/IP, PROFINET, Modbus RTU and MECHATROLINK-III.

## **APPLICATIONS**



#### Slitting Machine



# "HYBRID STEPPER SERVO aSTEP" FOR AZ Series \*\*OCCUPATION OF THE PRODUCT LINE-UP\*\*

## Types of *X*STEP

**USTEP** 

We have lined up products that correspond to various devices, controls, and systems. In addition to standard type motors, we also offer geared motors and electric actuators that combine mechanical components with the motor. The driver lineup includes products that support various FA networks. By selecting the same series of motors and drivers within the device, you can unify wiring, control, and maintenance parts, reducing startup time and effort.

#### *OSTEP* with Batteryless Absolute Sensor

#### **AZ** Series

Our unique **QSTEP** which employs closed-loop control, is equipped with an ABZO sensor. This system realizes an absolute system without the need for a battery. We also offer network-compatible drivers, making advanced positioning available at an affordable price.

**AC Power Input** 



c**913**°us ∈ €

Frame Size

40 / 42mm 60mm <u>85 / 90</u>mm

**Power Input** 

Single-phase 100-120V Single-phase/Three-phase 200-240V DC Power Input

Frame Size

3 ) 2u°**1**R3

20mm 28 / 30mm 40 / 42mm 60mm

**Power Input** 

DC24V/DC48V\*1\*2

\*1 Excludes mounting dimensions of 20mm, 28mm (30mm) \*2 Excludes Pulse Train Input Type

DC24V/

Electromagnetic Brake Motor type **Geared Types** TS (Spur Gear Mechanism) EtheriNet/IP Cable Type FC (Right Angle Gear) Connector Type NEW Ether CAT. PS (Planetary Gear Mechanism) Modbus (RTU) HPG (Planetary Gear Mechanism) .... MECHATROLINK Harmonic SSCNETIII/H PROFO

For positioning function built-in type, control via CC-Link is possible by using a separately sold network converter (gateway).

Main Features	Equipped with Multi-turn Absolute Sensor No External Sensor Required No Battery Needed Wide Variety of Interface Types and Power Input Types
Driver Type	Press-Drive Function Extended Function Waveform Monitor Function
Driver Functions	Network-Compatible Positioning Function Built-in Type Pulse Train Input Type with RS-485 Communication Pulse Train Input Type

# "HYBRID STEPPER SERVO $\alpha$ STEP" FOR AZ Series $\alpha$ STEP PRODUCT LINE-UP

#### *OLITEP* with Batteryless Absolute Sensor

#### **AZ** mini Driver NEW

This is a network compatible driver that is even smaller and lighter than a box type driver. It also supports battery power. AZ series DC power input motors and electric actuators equipped with them can be connected.

#### DC Power Input



Main Features	Pursuit of Compactness and Lightness Battery Power Compatible Space-Saving, Reduced Wiring
Driver Type	Network-Compatible
Network-Compatible	Ether CAT. Ether Net / IP Modbus (RTU)





AZ Mini Driver

**Technical Page** 

#### **AZ** Multi-Axis Driver Series

You can connect DC power input motors and electric actuators equipped with them. We have prepared network-compatible products for each. (Axis count: 2 axes, 3 axes, 4 axes)

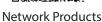
#### DC Power Input



**₽**1° us **€** 

Main Features	Control Multiple Axes with One Driver (Up to 4 Axes) Space-Saving, Reduced Wiring			
Driver Type	Network-Compatible RS-485 Communication Type Pulse Train Input Type with RS-485 Communication			
Network-Compatible	Ether CAT: SSCNETIII/H MECHATROLINK			







Watch Video

#### Control is possible via CC-Link and MECHATROLINK by using a sparately sold network converter (gateway).

Power Input	Motor type	Geared Types	Driver Functions
DC24V/DC48V*1	Cable Type	TS (Spur Gear Mechanism) FC (Right Angle Gear)	Press-Drive Function Extended Function
Motor Mounting Dimensions	Electromagnetic Brake	PS (Planetary Gear Mechanism) HPG (Planetary Gear Mechanism)	Waveform Monitor Function
20mm 28 / 30mm 40 / 42mm 60mm	•	Harmonic	

<sup>\*1</sup> Excludes mounting dimensions of 20mm, 28mm (30mm)

# **A**STEP

# "HYBRID STEPPER SERVO aSTEP" FOR AZ Series NEW OSTEP PRODUCT LINE-UP

# **Servo Motors**

# **AZX** Series **NEW**

These servo motors are equipped with a battery-free absolute sensor. They are suitable for positioning applications with a large amount of travel, since they achieve high torque in the high speed range.

The basic operations are the same as the AZ Series, making combined use in equipment easy.



Frame Size
60mm
85mm
90mm

**Power Input** 

Single-phase/Three-phase 200-240V

Motor type	Output Power	Frame Size		Cable Type	Cable Length
Standard Standard Type with Electromagnetic Brake	400W	60mm	Connection Cable	-For Motor / Encoder	
	600W	85mm	Sets	-For Motor / Encoder / Electromagnetic Brake	1 to 20 m
PS Geared PS Geared Type with Electromagnetic Brake	400W	90mm	Flexible Connection	-For Motor / Encoder	1 10 20 111
Gear Ratio 5 10 25	600W	Ca		-For Motor / Encoder / Electromagnetic Brake	

<sup>■</sup> EtherNet/IP<sup>TM</sup> is a trademark of ODVA.

<sup>\*</sup>Gear ratio 5 only

Main Features	High Torque in the High Speed Range Battery Free, No External Sensor Required Reduced Wiring	
Driver Type	Network-Compatible	
Network-Compatible	EtherNet/IP EtherCAT.	

# OPEN-LOOP STEPPER MOTORS PRODUCT INTRODUCTION

### **STEPPER MOTORS**

Stepper motors enable accurate positioning with ease. They are used in various types of equipment for accurate rotation angle and speed control using pulse signals. Stepper motors generate high torque with a compact body and are ideal for quick acceleration and response and are able to hold standstill positions due to their mechanical design. Stepper motor solutions consist of a driver (which takes pulse signals in and converts them to motor motion) and a stepper motor.







Watch Video

# **Open-Loop Stepper Motors Features**



#### Low Vibration

Revising the magnetic design has achieved lower vibration than conventional products.



#### High Torque

The maximum torque that can be used during motor operation is now wider. Various types of applications can be equipped with our open-loop stepper motors.




#### Reduced Temperature Rise

The motor surface temperature rise compared to when operating at low-speeds and high torque regions are significantly reduced.

## **APPLICATIONS**



#### Labeler



# OPEN-LOOP STEPPER MOTORS STEPPER MOTOR PRODUCT SYSTEM

### STEPPER MOTOR PRODUCT SYSTEM

#### **PKP** Series/ CVD Series

The **PKP** and **CVD** Series adopt both a 5 or 2-Phase stepper motor. This series of stepper motors offer higher torque and lower vibration in low operating speed regions. High current is now possible by the revised motor winding design and the highly efficient design of the drive circuit.

#### Stepper Motor/Driver



#### **PKP** Series/

#### **CVD** Series Pulse Input Type Driver

This motor and pulse input type driver meets the need for easily operating a stepper motor with pulse signal input. We have further pursued high-efficiency design, high torque, and low vibration, improving performance. **PKP** Series/**CVD** Series **RS-485** Communication Type Driver.



#### **PKP** Series/

#### CVD Series RS-485 Communication Type Driver

This motor and **RS-485** communication type driver meet the need for controlling a stepper motor using Modbus (RTU) and for easily setting data with a touch panel. You can control up to 31 axes of drivers with a single upper-level control device.



#### **PKP** Series/

#### **CVD** Series **S** Type

The **CVD-S** Type stepper motor driver offers superior performance and value and is ideal for OEM or compact space installation.



#### PK Series Vacuum Type/

#### **CVD** Series

It can be used in a vacuum environment of 10<sup>-5</sup>~10<sup>-4</sup> It is ideal for positioning under vacuum conditions and inside manufacturing equipment for semiconductors, liquid crystals, etc.

## **OPEN-LOOP STEPPER MOTORS PKP** SERIES

# **PKP** Series

#### Standard Type

### Standard Type

2-Phase 5-Phase

Frame Size



20mm 28mm

35mm 42mm

56.4mm 85mm

Basic Step Angle

1.8°

#### Standard Type with Encoder

2-Phase 5-Phase

Frame Size



20<sub>mm</sub> 28<sub>mm</sub> 35mm 42mm

56.4mm Basic Step Angle

1.8°

#### Standard Type With Electromagnetic Brake

2-Phase 5-Phase

Frame Size



28<sub>mm</sub> 35mm

42mm 56.4mm

Basic Step Angle

1.8°

#### Features

- High Torque
- Low Vibration
- Mini Connector specification and connector specification are available for some lineups.

#### **Hign-Resolution Type**

**High-Resolution Type** 

High-Resolution Type with Encoder

**High-Resolution Type** With Electromagnetic Brake

2-Phase

5-Phase

2-Phase 5-Phase



2-Phase 5-Phase



Frame Size

42mm

56.4mm

Basic Step Angle

0.9°

Features

- The Resolution is twice as high as the standard type
- High Precision Positioning and Vibration Reduction
- Mini Connector specification and connector specification are available for some lineups.

# STEPPER MOTORS **PKP** Series

#### Flat Type

#### Flat Type





Basic Step Angle

1.8°

#### Flat with Harmonic Geared



Frame Size

51<sub>mm</sub> 61mm

**Basic Step Angle** 

0.018°- 0.036°

#### Features

- Thin, lightweight, can be installed even in narrow spaces
- Equipped with a harmonic gear, capable of driving with high inertia

#### SH Geared Type/CS Geared Type/TS Geared Type

#### **SH** Geared Type

2-Phase



Frame Size

28<sub>mm</sub> 42mm 60mm

Basic Step Angle

0.5°- 0.05°

#### **SH** Geared Type with Encoder

2-Phase



#### Features

- Reduction, torque up, resolution up, effective for vibration control
- Less backlash compared to conventional products
- Types of Reduction Ratio (3.6, 7.2,9 10, 18, 36)

#### **CS** Geared Type



Frame Size

28mm 42mm 60mm

Basic Step Angle

0.5°-0.05°

### **TS** Geared Type

5-Phase



#### Features

- Center Shaft Shape
- High Torque
- Large allowable radial load
- Types of Reduction Ratio (5, 10, 15, 20)

#### Features

- Spur Gear Mechanism
- Equipped with low reduction ratio, high-speed operation
- Types of Reduction Ratio (3.6, 7.2, 10, 20, 30)

# CVD Series/CVD-S Series



Frame Size

20mm 28mm

35mm

42mm

56.4mm 85mm

Basic Step Angle

1 8°

 $\epsilon$ 

Control Method	With Pulse Input	With RS485 Interface
1/0	<u>—</u>	Return to the refence point positioning mode Speed specification [2-phase/5-phase]
Pulse Input	1-Pulse/2-Pulse mode Adjustable microstep resolution	_
Modbus (RTU)		Return to the reference point Positioning mode Direct Data Operation* Speed control

<sup>\*</sup>Operation with direct data means that the parameters for position and speed are overwritten each time.

#### Features

- High-performance driver, one of the smallest class in the industry
- Low vibration due to full-time microstepping

Frame Size	Motor Type	Available Feedback	Current / Phase	Max. Holding Torque
28mm	Standard Type (0.72°)		1.2A	0.052 ~ 0.091 N·m
42mm	Standard Type (0.72°) High-Resolution (0.36°)	Encoder	1.8A	0.22 ~ 0.5 N·m
	With Gear Type	_		0.65 ~ 2.3 N·m
56mm	Standard Type (0.72°) High-Resolution (0.36°)	Encoder	2.4A~ 3.8A	0.44 ~ 2.1 N·m
60mm	With Gear Type	<u> </u>	2.8A	1.8 ~ 6 N·m

# LINEAR & ROTARY ACTUATORS PRODUCT INTRODUCTION

# EZS Series/EAC Series (FOHS) ( 6 c PM) us



An electric actuator is a combination product consisting of a linear or rotary mechanism and electric motor and when pre-assembled offers an easier design, shorter installation time and high quality. Drawing on our expertise as a motor manufacturer, Oriental Motor offers a wide range of linear motion products in various shapes and sizes, featuring different motor types, drive methods and power inputs.





Technical Guide

Watch Video

### **Actuators Features**



#### Repeatable & Accurate

The amount of error that is generated when positioning is performed repeatedly to the same position in the same direction is highly dependable with high accuracy.



#### Operation Setting/Data Setting

You can set and edit operation data and each parameter by a computer. Besides, it can conduct teaching and monitor the condition of each model. A communication cable is required for connecting an applicable product and a computer.



#### **Network Compatible**

Our AZ Series are compatible with major Factory Automation (FA) networks used all over the world. This includes EtherCAT, EtherNET/IP, PROFINET, Modbus RTU and MECHATROLINK- III.

## **APPLICATIONS**

#### Screw Tightening Machine



#### Sorting Machine



pplication

aSTEP

EZS Series RoHS ( 6 c Al us

**QSTEP** Equipped with **AZ** 

Straight Type



Clean Room Compatible







Model	Power Input	[Lead]	Stroke [mm]	Maximum speed		namic permissible tatic permissible		Horizontal loadable	Vertical loadable	Repeatability positioning
Wodol	i owor input	mm		[mm/s]	MP	MY	MR	mass [Kg]	mass [Kg]	
EZSM3 54*50mm	A O D	12		800				7.5	3.5	
54 SUMM	AC Power Input	6		400	7	4.2	10.5	15	4.2	
	DC Power Input	12	50 700	600	26.4	26.4	52.0	7.5	3.5	
		6		300				15	7	•
EZSM4	AC Power Input	AC Power Input 6 50~700	800				15	7		
74*50mm			400	8	8	27.8	30	14(12.5)*	<u>+</u> 0.02	
	DC Dawar land	12		600	51.2	42.5	176	15	7	<u>+</u> 0.02
	DC Power Input	6		300				30	14(12.5)*	
EZSM6	AC Power Input	12		800				30	15	
74*66.5mm	AC Power input	6	50~850	400	45.7	37.5	55.6	60	30	
	DC Power Input	12	30~630	600	290	187	340	30	15	
	DC Power Input	6		300				60	30	

\*The values in ( ) are for the return type.



**EZS** Series Features

# EAC Series RoHS ( & FN US CLESTEP Equipped with AZ

Straight Type

**Reversed Motor Type** 





Model	Power Input	[Lead] mm	Stroke [mm]	Maximum speed [mm/s]	Thrust [N]	Push force [N]	Horizontal loadable mass [Kg]	Vertical loadable mass [Kg]	Repeatability positioning accuracy [mm]
EACM2	DC Davier land	6	FO 1FO	300	25	40	7.5	2.5	
28*28mm	DC Power Input	3	50~150	150	50	80	15	5	
EACM4	AC Power Input	12		600	~70	100	13	7	<u>+</u> 0.02
42*42mm	Ao i owei input	6		300	~140(125)*	200	30	14(12.5)*	
	DC Davier lands	12		600	~70	100	15	7	
	DC Power Input	6	EO 200	300	~140(125)*	200	30	14(12.5)*	
EACM6	AC Power Input	12	50~300	600	~200	400	30	15	
60*60mm	AC Power input	6		300	~400(360)*	500	60	30	
	DC Dower Input	12		600	~200	400	30	15	
	DC Power Input	6		300	~400(360)*	500	60	30	

Straight Type Shaft Guide Cover Included Reversed Motor Type Shaft Guide Cover Included Straight Type Shaft Guide Included Reversed Motor Type Shaft Guide Included









Model	Power Input	[Lead] mm	Stroke [mm]	Maximum speed [mm/s]	Thrust [N]	Push force [N]	Horizontal loadable mass [Kg]	Vertical loadable mass [Kg]	Repeatability positioning accuracy [mm]
EACM2W	DC D	6	50 450	300	25	40	7.5	2.0	
28*86mm	DC Power Input	3	50~150	150	50	80	4.5	4.5	±0.02
EACM4W	AC Power Input	12		600	~70	100	15	6	
42*42mm	AC Fower input	6	-	300	~140(125)*	200	30	13(11.5)*	
	DC Power Input	12		600	~70	100	15	6	
	Do i ower input	6	FO 200	300	~140(125)*	200	30	13(11.5)*	
EACM6W	AC Power Input	12	50~300	600	~200	400	30	13	
60*60mm	AC Fower input	6		300	~400(360)*	500	60	28	
	DC Power Input	12		600	~200	400	30	13	
	Do Fower Input	6		300	~400(360)*	500	60	28	



# LINEAR & ROTARY ACTUATORS **EZS** Series/**EAC** Series

Main Features	Wide Variety of Products to Match Installation Spaces and Environments Cable Outlet Can be Rotated High Speed Driving with Light Load or Heavy Load
Driver Type	Network-Compatible Built-In Controller Type Pulse Input Type Pulse Input Type with RS-485 Communication Multi-axis Driver
Network-Compatible	EtherNet/IP MECHATROLINK  Modbus(RTU) EtherCAT.
Network-Compatible Multi-axis Drivers	Ether CAT SSCNET III/H MECHATROLINK

## LINEAR & ROTARY ACTUATORS PRODUCT INTRODUCTION

# DR Series DRS2 Series RoHS ( 6 c PM us



The **DR / DRS2** Series is a compact linear actuator **QSTEP** equipped with a ball screw to achieve linear operation suitable for fine-feeding in linear operation and high-precision positioning.







**Technical Guide** 

Watch Video

### **Actuators Features**



#### Reduced Installation Time

Compared to in-house cons-truction, both actuators are solutions which are easy and fast to install without the need for adjustment.



#### Reduce Cost

Thanks to the absolute system no home sensors are required. This simplifies the wiring and reduces costs.



#### **Network Compatible**

Our AZ Series are compatible with major Factory Automation (FA) networks used all over the world. This includes EtherCAT, EtherNET/IP, PROFINET, Modbus RTU and MECHATROLINK-III.

## **APPLICATIONS**







# LINEAR & ROTARY ACTUATORS **DR** Series

# DR Series ROHS ( & SAL'US

**QSTEP** Equipped with **AZ** Series (Mounting dimensions of 20mm, 28mm)

Table Type



#### DC Power Input

Mounting		Dynamic Permissible Moment [N.m}		Stroke	Ball Screw		<u> </u>	Lead Speed		Thrust	Movable Mass [Kg]	
dimensions [mm]	MP	MY	MR	[mm]	Type	Repeated positioning accuracy [mm]			[mm/s]	[mm/s]	Horizontal	Vertical
20	0.1	0.05	0.15	25	Precision	±0.003 [±0.01]*	Less than 0.02		20	15	0.5	1
					Rolled	+0.01	Less than 0.05	1	40	40		4
28	0.3	0.24	1.5	30	Precision	<u>+</u> 0.003	l H 0 00				4	
					1100101011	[ <u>+</u> 0.05]*	Less than 0.02	2.5	100	20		2

#### Rod Type



#### DC Power Input

Mounting dimensions	Stroke Ball Screw [mm] Type		Accuracy  Repeated positioning Lost Motion			Speed [mm/s]	Thrust [mm/s]	Movable Mass [Kg]	
[mm]	[]	1,360	accuracy [mm] [mm]		[mm]	[11111//3]	[11111//3]	Horizontal	Vertical
20	25	Precision	<u>+</u> 0.003	Less than 0.02	1	20	15	1.5	1.5
		Rolled	+0.01	Less than 0.05	ı	40	40		4
28	30	Precision	±0.003	Less than 0.02				4	
			<u>+</u> 0.003	LESS MAII U.UZ	2.5	100	20		2

<sup>\*</sup>Specifications may vary depending on conditions. Please check the specifications of each product for details.



# DRS2 Series ROHS C & c SU'us $\pmb{\mathcal{C}}$ STEP Equipped with $\pmb{\mathsf{AZ}}$ Series (Mounting dimensions of 20mm, 28mm)

**Guide Included Type** 



DC Power Input Electromagnetic Brake

	Mounting dimensions	Dynamic Permissible Moment [N.m]		Stroke Ball Screw		Stroke Ball Screw		,		/		Lead [mm]		Thrust [mm/s]	Movable Mass [Kg]	
ı	[mm]	МР	MY	MR		1,100	accuracy [mm] [mm]		[]	[11111111111111111111111111111111111111	[	Horizontal	Vertical			
		1.3				Rolled	<u>+</u> 0.01	Less than 0.05	2	50	200	10	10			
	42		1 0	2.5	40		[ <u>+</u> 0.02]*	L033 tilali 0.03	8	200	50	5	5			
	72	1.3	1.0	2.3	40	Precision	<u>+</u> 0.003 [ <u>+</u> 0.05]*	Less than 0.02	2	50	200	10	10			

No Guide Type



DC Power Input Electromagnetic Brake

Mounting dimensions	Stroke	Ball Screw		Accuracy  Repeated positioning Lost Motion			Thrust	Movable Mass [Kg]	
[mm]	[mm]	Туре	accuracy [mm]			[mm/s]	[mm/s]	Horizontal	Vertical
		Rolled	+0.01	Less than 0.05	2	50	200	40	20
42	40	Honeu	+0.01	2000 than 0.00	8	200	50	5	5
		Precision	<u>+</u> 0.003	Less than 0.02	2	<b>5</b> 0	200	40	20
60	50	Precision	+0.01	Less than 0.05	2.5	50	200	50	50

Main Features	Easily Change the Push Force and Time Low Speed Pushing Possible
Driver Type	Network-Compatible Built-In Controller Type Pulse Input Type Pulse Input Type with RS-485 Communication Multi-axis Driver
Network-Compatible	EtherNet/IP EtherCAT. Modbus(RTU)



# LINEAR & ROTARY ACTUATORS PRODUCT INTRODUCTION

# **Hollow Rotary Actuators**



An electric actuator is a combination product consisting of a linear or rotary mechanism and an electric motor, and when pre-assembled offers an easier design, shorter installation time, and high quality. Drawing on our expertise as a motor manufacturer, Oriental Motor offers a wide range of linear motion products in various shapes and sizes, featuring different motor types, drive methods, and power inputs.

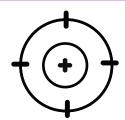




Technical Guide

Watch Video

## **Hollow Rotary Actuators Features**



#### Positioning Accuracy with Non-Backlash

The amount of error generated when positioning is performed repeatedly in the same position and in the same direction is highly dependable on high accuracy.



#### High Power and High Rigidity

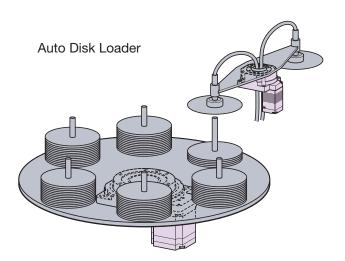
Tables and arms can be installed directly onto the output table. The hollow centres allow one to save the hassle and cost of designing an installation mechanism and arranging the necessary mechanical parts or wiring.



#### **Network Compatible**

Our AZ Series are compatible with major Factory Automation (FA) networks used all over the world. This includes EtherCAT, EtherNET/IP, PROFINET, Modbus RTU and MECHATROLINK- III.

### **APPLICATIONS**





IC Inspection

# **DGII** Series (€ c**91**° us

**QSTEP** Equipped with **AZ** Series

**DGM60** 

DC Power Input



Frame Size

60mm

Hollow Diameter [mm]

DGM85R

DC Power Input AC Power Input



Frame Size

85mm

Hollow Diameter [mm]  $\phi$  33

**DGM130** 



Frame Size

130mm

Hollow Diameter [mm]

φ 62

**AC Power Input** 



Frame Size

200mm

Hollow Diameter [mm]

 $\phi$  100

**DGB85** 

DC Power Input

**AC Power Input** 



Frame Size

85mm

Hollow Diameter [mm]

φ 62

**DGB130** 



Frame Size

130mm

Hollow Diameter [mm]

φ 100

Model	Electromagnetic Brake	Reduction Ratio	Allowable Torque[N.m]	Allowable Moment [N.m]	Allowable Axial Load [N]	Lost Motion [arcmin]	Backlash [arcmin]	Angular Transmission Accuracy [arcmin]	Repeated positioning accuracy [arcsec]
DGM60	None		0.9	2	100				
DGM85R	None		4.5	10	F00		7	4	
	Included		4.5	10	500		Zero		
DGM130R	None	18	10	F0	2000	2	Ва	3	<u>+</u> 15
	Included	12 50 2000	2000	_	Backlash		_		
DGM200R	None		50	100	4000		ash	2	
	Included		50		4000			۷	
DGB85		12	3						
	None	18	4.5						
		36	9	10	500				
		12	3	10	300				
	Included*	18	4.5			_	6	6	<u>+</u> 30
		36	9					,	_
DGB130	None	12	12						
	NOTIC	18	24	50	2000				
	Included*	36	12	30	2000				
	moradou	12	24						

\*Only AC power input

Main Features	Easily Change the Push Force and Time Low Speed Pushing Possible	
Driver Type	Network-Compatible Pulse Input Type Pulse Input Type with RS-485 Communication Multi-axis Driver	-
Network-Compatible	Ether Vet /IP Ether CATT Modbus (cm) JUME	CHATROL



**DGII** Series Features

SSCNETIII/H

# LINEAR & ROTARY ACTUATORS PRODUCT INTRODUCTION

# **Rack and Pinion System**



The **L** Series is a rack-and-pinion system consisting of an electric actuator (linear motor) that combines a rack and pinion mechanism and motor. Once the battery-free ABZO sensor **AZ** series is installed, combined with high-precision positioning, it can carry high loads of up to 100 kg to reduce equipment startup human hours and space-saving.

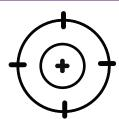




Technical Guide

Watch Video

# Rack and Pinion System Features



#### Reduced Design and Assembly Time

The rack-and-pinion system can reduce the number of parts used, and it can also significantly reduce the time spent on design and assembly.



#### No Home Sensor Required

Return-to-home operation is possible without a home sensor thanks to the absolute system.



**Loop Function-Assisted Operation** 

Loop function operations can be realised even without using a PLC.

## **APPLICATIONS**





Application


T L ()

Stepper Motors

inear & Rotary

twork Compatible

Brushless Motors





Vertical (F-type)

AC Power Input DC Power Input



Series	Mounting dimensions	Power Input	Transportable mass	Stroke [mm]
L Series Equipped with AZ Series	60mm	AC Power Input	Maximum 30 Kg	100-800
		DC Power Input		100-500
	80mm	AC Power Input	Maximum 100 Kg	100-1000
		DC Power Input		100-500, 1000

# LJ Linear Head AZ Series Combination RoHS ( & c Pu'us

Horizontal/ Vertical Both can be mounted

AC Power Input



AC Power Input



Mounting dimensions

90mm

Transportable Mass

Maximun 200 Kg

Stroke [mm]

100-700

Main Features	Shorter Time Between Design to Start-up Easy Home Setting and Return-to-Home Space Saving, Simple Wiring
Driver Type	Network-Compatible Built-In Controller Type Pulse Input Type Pulse Input Type with RS-485 Communication Multi-axis Driver
Network-Compatible	EtherNet/IP EtherCAT. Modbus(RTU)



L Series Features

# LINEAR & ROTARY ACTUATORS PRODUCT INTRODUCTION

## **Electric Gripper**



The **EH** Series electric gripper is a combination of an **AZ** Series motor with a rack-and-pinion gripping mechanism. It is ideal for gripping, manipulating, and dimension measuring operations.





Technical Guide

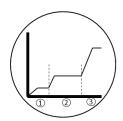
Watch Video

## **Electric Gripper Features**



#### Delicate Grip

A delicate grip is achieved by fine-tuning the grip force in 1% operating current increments, and implementing a slow approach to the load.



#### Small and Lightweight

The combination of a 42 mm frame size motor and the rack-and-pinion mechanism results in a compact size. The gripper measures 91x46 x48.5 mm and weights 380 g.




#### Multi-Surface Installation

The design allows for multi-surface installation, making the gripper ideal for installation on robotic arms, etc.

### **APPLICATIONS**







Sorter



## LINEAR & ROTARY ACTUATORS **EH** Series

## EH Series ROHS ( & SAU'US **QSTEP** Equipped with **AZ** Series

#### **EH3-AZAKH**

DC Power Input

Finger Type

Two Fingers **Mounting Cover** 

With Mounting Cover

Range of Motion

15mm

Weight [Kg]

0.2

Allowable Load [N] (Allowable Axial Load [N]\*)

2

EH4-AZAKH	
-----------	--

DC Power Input

Finger Type

**Two Fingers Mounting Cover** 

With Mounting Cover

Weight [Kg]

0.38

Maximum Gripping	Allowable Load [N]	Range of
Force [N]	(Allowable Axial Load [N]*)	Motion
25	5	25mm

#### **EH4T-AZAKH**

Maximum Gripping Force [N]

7

DC Power Input



Finger Type

Three Fingers

**Mounting Cover** 

With Mounting Cover

Weight [Kg]

0.38

#### **EH4T-AZAK**

DC Power Input



Finger Type

**Three Fingers** 

**Mounting Cover** 

Without Mounting Cover

Weight [Kg]

0.28

Maximum Gripping	Allowable Load [N]
Force [N]	(Allowable Axial Load [N]*)
50	15

Square, Cylinder, Complex Shapes, Sphere









Main Features	Contributes to a Reduction in the Size of the Equipment. Quick Approach, Slow Grip The Size and Presence of a Load are Determined within the Operational Range of the Finger					
Driver Type	Network-Compatible Built-In Controller Type Pulse Input Type Pulse Input Type with RS-485 Communication Multi-axis Driver					
Network-Compatible	EtherNet/IP EtherCAT Modbus(RTU) PROFIL MECHATROLINK					



**EH** Series Features

# ROBOT CONTROLLERS PRODUCT INTRODUCTION

#### **Robot Controllers**

Demand for robots is increasing steadily in recent years as factories seek to improve productivity and increase labour saving by automating equipment. However, many commercially available industrial robots are large and limited in size, making it difficult to retrofit existing equipment. This limitation leads to a growing demand for "In-House Production of Robots".

Here at Oriental Motor, we developed the MRC01 Robot Controller and a dedicated in-house programming software MRC STUDIO to enable designers making robots for the first time for easy control.







Watch Video

### MRC01 Robot Controller Features



#### Easy Setup for Beginners

MRC01 supports easy programming and control of in-house built robots for first time designers with just 3 simple steps: "Initial Setup," "Operation Programming" and "Operational Checking."



#### Cost Saving

Purchasing commercially ready robots are expensive and may be difficult to install without experience posing an obstacle. By manufacturing robots in-house using Oriental Motor products, the robots can be designed to your exact needs and save cost at the same time.



#### EtherNet/IP™ Compatible

Linkage between MRC01 Robot Controller and the host system is controlled directly via EtherNet/IP™ and there is no need to make major changes to the control system from the existing equipment.

### **APPLICATIONS**

Custom Built Robot



In-House Scara



nolication

FO

Stepper Motors

inear & Rotary

etwork Compatibl

riishless Motor

Standard AC Motors

# MRCO 1 RoHS ( € c SN us



The MRC01 Robot controller can be used to connect In-House Robots made using our **QSTEP** AZ Series driver and compatible motorized actuators. Using the dedicated programming software MRC studio, MRC01 provides the basic functions required to operate robots at a lower cost. This allows first-time designers to create a program on their own simplifying the production process and control of robots.

Refer to the table below for an overview of our product line-up.

Here at Oriental Motor, we developed the MRC01 Robot Controller and a dedicated in-house programming software MRC STUDIO to enable designers making robots for the first time for easy control.

#### **Power Input**

#### 24VDC

Number of Axes

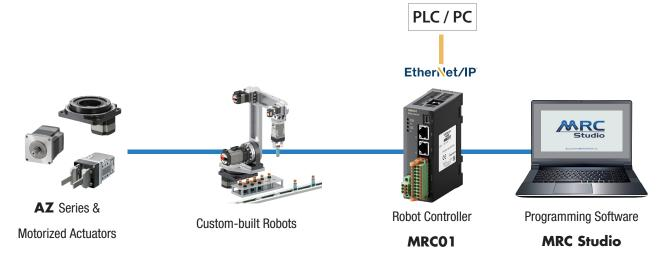


\*Only one robot cant controlled by MRC01. The number of control axes depends on the robot model. For example, if the robot model is horizontal multi-joint (2-links, up and down the tip axis) and also controls the end effector (1 axis) the number of control axes will be 4 axes.

\*MRC01 Robot Controller uses our In-House Programming Software MRC Studio to simplify setting up custom-built robots finitil setting step to the operation programming step.

Network-Compatible

EtherNet/IP







Brushless motors offer excellent energy efficiency and savings equivalent to IE4, excellent speed stability, as well as a wide speed control range. Brushless motors use permanent magnets in the rotor of three-phase motors. With Brushless motors there is no brush and commutator resulting in a maintenance free motor.





Technical Guide

Watch Video

## **Brushless DC Motors Features**



#### Speed Stability

Speed remains stable even if weight of the work changes. This is also know as "Speed Regulation".



#### Alarm

Various protective functions such as overload/overvoltage protective functions are equipped. An alarm signal will be output when a protective function activates.

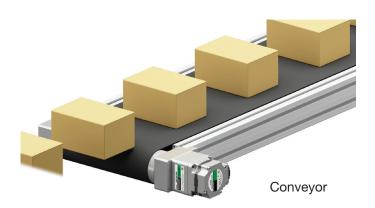


#### **Speed Control**

Speed control refers to the ability to manipulate the rotational speed of the motor. Typically, a speed feedback device is needed together with a speed controller.

## **APPLICATIONS**





## TYPES AND FEATURES OF GEARHEADS

Gearheads that can be combined with Brushless Motors. A wide range selection of reduction ratio variations and a high-strength type.

#### Parallel Shaft Gearhead

#### **GFV** Gear/ **GFS** Gear



Features

High Strength Output Shaft: Iron, Stainless

Compatible Products	Speed Reduction Ratio	Rated Life	Permissible Radial Load/ Permissible Axial Load	Permissible Torque
BMU Series BLE2 Series BXII Series BLH Series BLV Series BLV R Type	5~200	10000 hours*1	1400N/400N	70N.m

<sup>\*1</sup> For 15W, the rated life is 5000 hours.

Permissible radial load, axial load, and torque value apply uder the following operating conditions. There will vary depending on the motor output and gearhead reduction ratio.

: Output : Motor Shaft Rotation Speed : 3000r/min

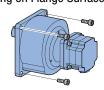
: Largest Reduction Ratio of each Gearhead (Example: Reduction Ratio 200 for GFV Gear)

#### JV Gear



oturoo	High Reduction Ratio~1/450
atures	Flange Mounting
	Output Shaft: Stainless
	Mounting on Flange Surface

Benefits of Mounting



Compatible Products	Speed Reduction Ratio	Rated Life	Permissible Radial Load/ Permissible Axial Load	Permissible Torque
<b>BMU</b> Series <b>BLE2</b> Series	100~450	5000 hours	3123N/480N	198N.m

#### JB Gear



Features	High Reduction Ratio~1/1200 Non-Saturating Permissible Torque Leg Mounting
	No Mounting Hardware Required

Benefits of Mounting



Compatible Products	Speed Reduction Ratio	Rated Life	Permissible Radial Load/ Permissible Axial Load	Permissible Torque
BMU Series BLE2 Series	5~1200	5000 hours	3672N/577N	518N.m

# BRUSHLESS DC MOTORS TYPES AND FEATURES OF GEARHEADS

#### **CS** Geared Motor

#### **CS** Gear



Features	Increased Load Capacity (Parallel Shaft Gear Ratio) Center Shaft
Benefits of Mounting	Output from Center Designing is easier because the shaft is exposed.

ı	Compatible Products	Speed Reduction Ratio	Rated Life	Permissible Radial Load/ Permissible Axial Load	Permissible Torque
	<b>BLH</b> Series <b>BLV R</b> Type	5~20	10000 hours	200N/70N	2.9N.m

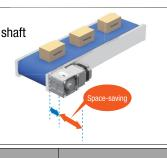
#### Orthogonal Shaft Gearhead

## JH Gear



Features	Space-saving, Cost-effective High Strength Output Shaft: Stainless	
	Space-saving Can be directly connected to the drive shaft	





Compatible Products	Speed Reduction Ratio	Rated Life	Permissible Radial Load/ Permissible Axial Load	Permissible Torque
<b>BMU</b> Series <b>BLE2</b> Series	5~200	5000 hours	2405N/550N	82.8N.m

#### Hollow Shaft Flat Gear

#### **FR** Gear



Features	Space-saving, Cost-effective Non-Saturating Permissible Torque
Benefits of Mounting	Space-saving Can be directly connected to the drive shaft  Space-saving

Compatible Products	Speed Reduction Ratio	Rated Life	Permissible Radial Load/ Permissible Axial Load	Permissible Torque
BMU Series BLE2 Series BXII Series BLH Series BLV Series BLV R Type	5~200	10000 hours*1	2040N/800N	54N.m

# BMU Series CALUS CE

The BMU Series is a compact, high power and high-efficiency motor which does not compromise on user-friendly features at an affordable price. Once the motor and driver are connected, all you need to do for this simple wiring is turn on the switch. Easy speed control with Spin and Push.

Refer to the table below for an overview of our product line-up.

**BMU** Series

**BRUSHLESS DC MOTORS** 

#### **BMU** Series

AC Power Input



**₽**1° us C €

#### Frame Size

42mm 60mm 80mm 90<sub>mm</sub> 110mm

**Power Input** 

Single-phase 100-120V Single-phase 200-240V Three-phase 200-240V

**Speed Control Range** 80~4000r/min

Dustproof and Waterproof Motor 200W~400W

Speed Fluctuation Rat	9	Input/Output Signals		Multistage Speed	5
(Against Load)	Speed Setting Method	Number of Input Points	Number of Output Points	Operation	Protection Level
<u>+</u> 0.2%	Operation Panel/Dial	3 points (30W~120W) 5 points (200W~400W)	2 points	4-speed	Cabel Type : IP40 Connector Type : IP66*1
Gearhead					

\*1 When combined with a Hollow Shaft Flat Gear head, it is IP65. \*2 We also provide gearheads compatible with H1 grease for food machinery. (30W-12W)

Main Features	Easy Operation Digital Setting/Display Direct Connection with One Cable (Connector Type)
Functions	Speed Monitor (Upper Level) - Speed-out Instantaneous Stop/ Protection Functions Acceleration/ Deceleration Operation Holding at Stop/ Load Rate Display



**BMU** Series Features

# BRUSHLESS DC MOTORS **BLE2** Series

## BLE2 Series Susce

The **BLE2** Series are advanced models that support high functionality and usability using the same high power and efficient motor. Its driver uses a digital display panel allowing for the easy setting of various operations from simple speed control to torque-limiting functions with its functions accessible via our MEXE02 Support Software.

Refer to the table below for an overview of our product line-up.

#### **BLE2** Series

#### **AC Power Input**



**₽**3° US (€

#### Frame Size

42mm 60mm 80mm 90mm 110mm

**Power Input** 

Single-phase 100-120V Single-phase 200-240V Three-phase 200-240V

Speed Control Range

80~4000r/min

Dustproof and Waterproof Motor 200W~400WWith Electromagnetic Brake 30W~200W

Speed Fluctuation Rate		Input/Outp		Multistage Speed	Protection Level
(Against Load)	Speed Setting Method	Number of Input Points	of Input Points Number of Output Points		
$\pm 0.2\%$ (Digital Setting) $\pm 0.5\%$ (Analog Setting)	Operation Panel/Dial External Speed Setter External DV Voltage Support Software	7 points	2 points	16-speed	IP66*1
Gearhead	d	Parallel Shaft Gearh	ead*² ● Hollow Shaft Flat	gearhead Right	-Angel Shaft Gearhead

\*1 When combined with a Hollow Shaft Flat Gear head, it is IP65.

\*2 We also provide gearheads compatible with H1 grease for food machinery. (30W-12W)

Main Features	Easy Operation Digital Setting/Display Direct Connection with One Cable (Connector Type)
Functions	Speed Monitor (Upper Level) - Speed-out Instantaneous Stop/ Protection Functions Acceleration/ Deceleration Operation Holding at Stop/ Load Rate Display/Torque Limiting UpDown Operation/



**BLE2** Series Features

**Brushless Motors** 

## BRUSHLESS DC MOTORS PRODUCT INTRODUCTION

For applications where variable speeds are necessary, typically an AC motor with an Inverter or Brush motor is used. Brushless DC motors are an advanced option due to their wide speed, low heat, and maintenance-free option.







Technical Guide

Watch Video

## **Brushless Motors Features**



#### Speed Stability

Speed remains stable even if weight of the work changes. This is also know as "Speed Regulation".



#### Alarm

Various protective functions such as overload/overvoltage protective functions are equipped. An alarm signal will be output when a protective function activates.




#### Speed Control

Speed control refers to the ability to manipulate the rotational speed of the motor. Typically, a speed feedback device is needed together with a speed controller.

### **APPLICATIONS**









# BRUSHLESS DC MOTORS **BLH** Series

## **BLH** Series **₽N** us **C** €

When moving objects from point A to B, an Automated Guided Vehicle (AGV) is continuously running and carrying loads. In order to carry its maximum payloads at different speeds, the motor must be able to handle various speeds at constant torque. The wide speed range and flat torque characteristics of the BLH / BLV / BLV-R Series brushless motors allow designers maximum flexibility in their designs. Brushless Motors are continuous duty due to their high efficiency. They can be run continuously without additional heat sinks which can help productivity.

Refer to the table below for an overview of our product line-up.

#### **BLH** Series

DC Power Input



Frame Size

42mm 60mm 80mm 90mm

**Power Input** 

DC24V

Speed Control Range

100~3000r/min

#### **Analog Setting Type**

With Electromagnetic Brake 30W~100W

Speed Fluctuation Rate		Input/Output Signals		
(Against Load)	Speed Setting Method	Number of Input Points	Number of Output Points	Protection Level
±0.5%	Internal/ External Speed Setter External DC Voltage	5 points	2 points	IP40 IP65

Gearhead	■ Parallel Shaft Gearhead ■ Hollow Shaft Flat gearhead ■ CS Geared
	o i didiloi ondit dodinioda o nonovi ondit i lat godinioda o 🕶 dodiod

Main Features	Small, High-Output Motor Compact Driver Direct Connection with One Cable (Connector Type)
Functions	Speed Monitor (Upper Level) - Speed-out Instantaneous Stop Protection Functions Acceleration/ Deceleration Operation
Multistage Speed Operation	2-speed



**BLH** Series Features

BLH Series c Sus C E

#### **BLH** Series

DC Power Input



Frame Size

42mm 60mm 80mm

**Power Input** 

DC24V

**Speed Control Range** 

80~3000r/min

**₽**3° us **C** €

#### Digital Setting Type/RS-485 Communication Type

With Electromagnetic Brake 30W~100W

Speed Fluctuation Rate		Input/Outp		
(Against Load)	Speed Setting Method	Number of Input Points	Number of Output Points	Protection Level
±0.2% (Digital Setting) ±0.5% (Analog Setting)	Internal Speed Setter*1 External Speed Setter External DC Voltage PWM Signal Suport Softare RS-485 Communication*2	6 point (5 points*²)	4 point (2 points*2)	IP40 IP65

\*1 Digital Setting Type \*2 RS-485 Communication Type

Gearhead Parallel Shaft Gearhead Hollow Shaft Flat gearhead CS Geared

Main Features	Selectable Speed Setting Methods High Reproducibility Digital Settings Configuration via Modbus Communication*2 Modbus (RTU)
Functions	Speed Monitor (Upper Level) - Speed-out, RS-485 Communication Instantaneous Stop Protection Functions Holding at stop Acceleration/ Deceleration Operation Load Rate Display Torque Limiting



**BLH** Series Features

# BRUSHLESS DC MOTORS BLV Series R TYPE

# **BLV** Series **R** TYPE **PN** us C E

#### **BLV** Series R Type

DC Power Input



Frame Size

60mm 80mm 90mm 110mm

**Power Input** 

DC24~48V DC48V (400W)

**Speed Control Range** 

1~4000r/min

● With Electromagnetic Brake 100W~400W

Speed Fluctuation Rate Speed Setting Method		Input/Out		
(Against Load)	Speed Setting Method	Number of Input Points	Number of Output Points	Protection Level
<u>+</u> 0.01%	CANopen Communication RS-485 Communication Support Software	4 point	2 point	IP 40

Gearhead

Parallel Shaft GearheadHollow Shaft Flat gearheadCS Geared

	Small, Lightweight Driver			
Main Features	Low-Speed Operation from 1r/min  Excellent Speed Stability  Ideal for Battery Operation CANOPER Modbus(RTU)			
	Instantaneous Stop	Protection Functions		
Functions	Holding at stop	Acceleration/ Deceleration Operation		
FullClions	Load Rate Display Torque Limiting			
	Up/Down Operation - With Electromagnetic Brake			



**BLV** Series **R** Type Features

# **BLV** Series ce

### **BLV** Series

DC Power Input

CE





Fram size

90mm 110mm

**Power Input** 

DC24V

DC48V (400W)

Speed Control Range

80~4000r/min (Digital Setting) 100~4000r/min (Analog Setting) (Up to 100W for 3000r/min)

■ With Electromagnetic Brake 100W~400W

Speed Fluctuation Rate	Speed Setting Method	Input/Out	Durata ation Laval	
(Against Load)	Speed Setting Method	Number of Input Points	Number of Output Points	Protection Level
$\pm 0.2\%$ (Digital Setting) $\pm 0.5\%$ ((Analog Setting)	Internal/External Speed Setter External DC Voltage RS-485 Communication Support Software . OPX-2A	6 point	2 point	IP 40 (100W for IP65)

Gearhead

Parallel Shaft GearheadHollow Shaft Flat gearhead

Main Features	Battery Operation Compatible Control via Modbus/RS-485 and FA Network <b>Modbus</b> (RTU)
Functions	Speed Monitor (Upper Level) - Speed-out, RS-485 Communication Instantaneous Stop Protection Functions Holding at stop Acceleration/ Deceleration Operation Load Rate Display Torque Limiting Up/Down Operation - With Electromagnetic Brake
Multistage Speed Operation	8-speed



**BLV** Series Features



Standard AC Motors and Gear Motors operate by simply connecting a capacitor and supplying power from a commerial supply. Standard AC Motors and Gear Motors include the basic induction motor.





Technical Guide

Watch Video

### Standard AC Motors Features



Optimal for Uni-Directional and Continuous Operation These products are ideal for uni-directional continuous applications such as driving a conveyor.



#### Cost Saving


As Standard AC motors do not require any controllers for it to operate, this translates to cost-saving without having to purchase additional parts.

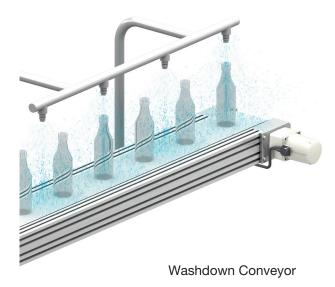


#### High Torque

The maximum torque that can be used during motor operation is now wider. Various type of applications can be equipped with our Standard AC Motors.

### **APPLICATIONS**





# WORLD K Series . The Company of the Rolls

The World K II Series motors that conforms to the power supply voltage in Asia are electric motors that rotate by using power from a commercial AC power supply. They are easy to handle and have features that can be configured a low cost. They are widely used to drive various applications.

Refer to the table below for an overview of our product line-up.

#### **WORLD K Series**

#### **AC Power Input**



c**AN**°us ( € ((() RoHS)

#### Frame Size

42mm 60mm 70mm

80mm 90mm

**Power Input** 

Single-phase 100-120V Single-phase 200-240V Three-phase 200-240V

Speed Range

1600r/min

Induction Motors 2-Pole, High-Speed Type Reversible Motors

Voltage	Туре	42 mm	60 mm	70 mm	80 mm	90 mm
Circle Dhans 100 VAO*	Lead Wire Type	• •	• •	•	• • •	
Single-Phase 100 VAC*	Terminal Box Type		• •		• •	• •
Single-Phase 110/115 VAC	Lead Wire Type	• •	• •	•	• • •	
olligic i flasc i fo/ i fo vAo	Terminal Box Type		•		• •	• •
Cingle Phone 200 VAC*	Lead Wire Type		•			
Single-Phase 200 VAC*	Terminal Box Type					
Single-Phase 220/230VAC	Lead Wire Type					
	Terminal Box Type					
Three-Phase 200/220/230 VAC	Lead Wire Type					
111100 1 11030 200/220/230 VAO	Terminal Box Type					
Three-Phase 400VAC	Terminal Box Type				•	•

Electromagnetic Brake Motors		s Torque Motors
mm	80 mm	90 mm

Voltage	60 mm	70 mm	80 mm	90 mm
Single-Phase 100 VAC*	• •	• •	• •	• •
Single-Phase 110/115 VAC	• •	• •	• •	• •
Single-Phase 200 VAC*	• •	• •	• •	• •
Single-Phase 220/230VAC	• •	• •	• •	• •
Three-Phase 200/220/230 VAC	•		•	•

Main Features

Safety Standards for Safe, Reliable Operation Worldwide Voltage Compatibility Wide Variations Brake Pack/ Accessories



# STANDARD AC MOTORS **FPW** Series

# FPW Series c Sus C E ( RoHS)

The FPW Series is a watertight, dust-resistant AC motor type that can be used in locations that are splashed with water. These models conform to the IP67 rating for the degree of protection under the IEC Standards. \*The motor is not available for use under high pressure jets of water or immersion in water.

Refer to the table below for an overview of our product line-up.

#### **FPW** Series

AC Power Input



Output

83mm 91.5mm 106.5mm

**Power Input** 

Single-phase 110-115V Single-phase 220-230V Three-phase 200/220/230V

c**™**us ( € (((() RoHS)

Voltage	83 mm	91.5 mm	106.5 mm
Single-Phase 110/115 VAC	•	•	•
Single-Phase 220/230 VAC	•	•	•
Three-Phase 200/220/230 VAC	•	•	•

Main Features

Watertight and Dust-Resistant Performane IP67 **Superb Anti-Corrosion Properties** Designed and Construted for Dust and Water Resistance

IP67: The IP indication that shows the watertight and dustresistant performance are specified under IEC 60529 and EN 60034-5. The FPW Series has been recognized by UL for the IP67 rating.



**FPW** Series Features

#### **COOLING FANS**

Today's comfortable life and society are supported by advanced control systems, which may present many heat sources. To operate these devices without disruption 24 hours a day, 365 days a year, the devices require appropriate heat designs and heat measures. Oriental Motor offers a wide range of heat measure products centered on cooling fans to meet these requirements.





Technical Guide

Watch Video

# **Cooling Fans Features**



#### Long life

A highly durable and efficient design, our cooling fans have a long lifespan whilst reassuring a high level of quality performance.



#### **Energy Saving & Low Heat Emission**

Our Cooling fans have gone through rigorous testing to ensure that energy standards have been met.



#### Light Weight


The aluminium frame of the cooling fan coupled with polycarbonate fan blades translates to an overall reduction in weight which ensures your application remains right.

#### Cooling Densely Mounted Devices

## **APPLICATIONS**

Refrigerator case





# AXIAL FLOW FANS SU CE SJET (2)

Axial flow fans use a blade (propeller) to generate airflow in the direction of the axis of rotation. Capable of generating a large airflow, axial flow fans are suited for applications requiring ventilation and cooling where the entire space inside the device must be cooled.

Refer to the table below for an overview of our product line-up.

## **MU** Series

#### **MU** Series

#### AC Power Input







#### Frame Size[mm]

80mm 90mm/92mm 104mm 119/120mm 140mm

Frame Size	80x80x25	92x92x25	104x104x25	119x119x25	119x119x38	140x140x28
Max. Air Flow [m³/min]	0.45 - 0.55	0.85 - 1.1	1.2 - 1.4	1.4 - 1.9	1.85 - 3.0	2.4 - 2.7
Max. Static Pressure [Pa]	34 - 49	34 - 59	39 - 44	31 - 49	29 - 81	34 -45
Noise Level [dB(A)]	28 - 35	31 - 39	35 - 39	33 - 40	33 - 46	44 - 46

Main Features

AC axial flow fan Large air flow High static pressure



**MU** Series Features

# **MD** Series

#### **MD** Series

#### DC Power Input









#### Frame Size[mm]

42mm 52mm 60mm/62mm 80mm 90mm/92mm 119mm/120mm 140mm ø172

Frame Size	42x42x10	52x52x10	62x62x25	80x80x25	92x92x25	119x119x25	140x140x51	Ø172
Max. Air Flow [m³/min]	0.13-0.18	0.2-0.27	0.37-0.5	0.55-1.0	0.9-1.3	2.5-2.7	5.8	6
Max. Static Pressure [Pa]	47 - 86	32 - 54	27 - 49	16 - 49	22 - 49	43 -70	130	137
Noise Level [dB(A)]	25 - 34	30 - 36	20 - 30	18 - 35	25 - 36	45 - 46	49	47

Various Functions	<b>S</b> Type Basic	<b>A</b> Type Alarm	<b>E</b> Type Long-Life	<b>V</b> Type Variable Flow	<b>P</b> Type Splash Proof
Key Features	High-speed Standard speed	Alarm output functions	Expected service life Max. 180,000 hours	Controls air flow with PWM controller	IP68 splash proof and dust-resistant
Output Functions	Blank	Stall Alarm Low-Speed Alarm	Stall Alarm	Pulse Sensor	Stall Alarm

Main Features

High airflow Stall/Low speed alarm types Long-life types



# COOLING FANS EMU Series

# **EMU** Series ( ®

#### **EMU** Series

AC Power Input





Frame Size[mm]

90mm/92mm 119mm/120mm

Frame Size	120x120x38	92x92x38
Max. Air Flow [m³/min]	3	1.5
Max. Static Pressure [Pa]	84	90
Noise Level [dB(A)]	42	40

Main Features

Low Power Consumption

These axial flow have achieved an expected file 60000 hours They can be used inwide voltage range (single-phase 100~240 VAC).

# Free Call Customer Service Center: 1800-842-0280

# **WEBSITE**

PRICE LEADTIME CHECKING
ONLINE QUOTATION
DOWNLOAD 2D/3D CAD/CATALOGUE/
OPERATING SOFTWARE DOWNLOAD
MOTOR SIZING

## **VISIT US**

www.orientalmotor.com.sg

www.orientalmotor.com.my

www.orientalmotor.co.th

www.orientalmotor.co.in

www.orientalmotor-vie.com.vn







## **NEWSLETTER**

Always up to date.
Donít miss out on any news
from Oriental Motor.
Subscribe to our newsletter.

# **Oriental motor**

# ORIENTAL MOTOR ASIA PACIFIC PTE.LTD. Singapore Headquaters

2 Kaki Bukit Avenue 1, #05-06, Singapore 417938

Tel.: +65-6745-7344 Fax: +65-6745-9405

sales@orientalmotor.com.sg www.orientalmotor.com.sg

#### For Vietnam

https://www.orientalmotor-vie.com.vn/

#### ORIENTAL MOTOR (INDIA) PVT. LTD.

No.810, 8th Floor, Prestige Meridian-1 No.29, M.G.Road, Bangalore, 560001, India

Tel.: +91-80-41125586 Fax: +91-80-41125588 sales@orientalmotor.co.in www.orientalmotor.co.in

# ORIENTAL MOTOR (THAILAND) CO., LTD. Headquarters & Bangkok Office

63 Athenee Tower, 6th Floor Unit 603, Wireless Rd, Lumpini, Pathumwan, Bangkok 10330

Tel.: +66-2-251-1871 Fax: +66-2-251-1872

sales@orientalmotor.co.th www.orientalmotor.co.th

#### ORIENTAL MOTOR (MALAYSIA) SDN. BHD.

Headquarters & Kuala Lumpur Office A-13-1, North Point Offices, Mid Valley City, No.1 Medan Syed Putra Utara 59200 Kuala Lumpur, Malaysia

Tel.: +60-3-22875778 Fax: +60-3-22875528

#### **Penang Office**

3-1-3A, Queens Residence Q2 Persiaran Bayan Indah,

11900 Bayan Lepas Malaysia Tel.: +60-4-6423788

Fax: +60-4-6425788

sales@orientalmotor.com.my www.orientalmotor.com.my